# MHF Series High Frequency Rotary Joint

MHF series High Frequency Rotary Joint (Slip Ring) is specifically designed to transmit high-speed serial digital signals or analog signal , as well as radar antenna, communication in moving, input signal in moving, etc. It can support maximum transfer rate 40GHz. This series product can support single channel high frequency transmissions, also support high-frequency signal transmission and 24V control signal, communication signal, power supply and fluid media. Video signal adopt  $75\Omega$  characteristic impedance. High-frequency signal adopts  $50\Omega$  characteristic impedance RF coaxial connector. (other specified connectors are switchable, lead wires are optional, such as RG178, RG179, RG316, RG174,etc);



# **Features**

- Support 1,2,3,4 high-frequency channel/channels.
- Combine with 1~96wires Power/Signal.
- Perfect VSWR
- Suitable for large volume data transmission without delay
- High-rate transmission and high-definition video data
- Widely applied for satellite. radar. portable antenna. equipments of communication in moving,etc.

# MHF Series Models

Model#	Channel	Max Frequency (GHz)	Power/signal (circuits)	OD (mm)
MHF100	1	DC-30GHz DC-50GHz	0	6.6/12.5/22/14.5
MHF107	1	DC-3GHz	0~24	33
MHF108	1	DC-30GHz	1~48	56
MHF109	1	DC-30GHz	1~72	86
MHF200	2	4.5GHz;18GHz	0	31.8
MHF208	2	4.5GHz;18GHz	1~72	99
MHF300	3	2.5GHz	0	65
MHF400	4	2.5GHz	0	65
MHF800	8	3GHz	0	56

# MHF100 Series

# 1 Channel Rf Rotary Joints

MHF100 is single channel high frequency rotary joint, which is specifically designed for high-speed serial digital signals or analog signal transmission. It can support maximum transfer rate 30GHz. MHF series can support single channel or high-frequency signal transmission by itself. Also MHF series can be customized to combine high-frequency signal with 24V control signal, communication signal, power supply and fluid media. Please refer to MHF108 series.



### Typical application:

- Military radar antenna、multi shaft 3D simulator
- Antenna rotating platform with radio-frequency signal, support 1080P, 1080I, etc HD-SDI high definition rotary table
- Support 1080P、1080I, etc HD-SDI all-in-one machine (high speed dome)

# Part# Explanation

# MHF100-SMA-30G

MHF: High frequency slip ring

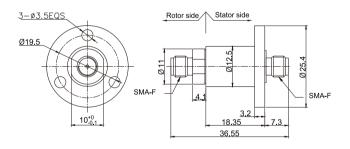
100: 1 channel high frequency
SMA: SMA connector; N: N connector;

W50: Exit RG316 Wires/50Ω W75: Exit RG179 Wires/75Ω 30G:Max frequency 30GHz

### MHF100-SMA-30G Picture

### MHF100-SMA-30G Dimensions

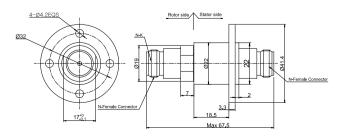




### MHF100-N-12G Picture

### MHF100-N-12G Dimensions

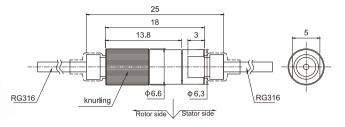




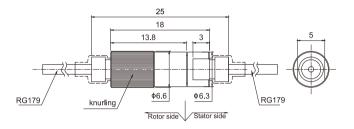
### MHE100-W50-3G/MHE100-W75-3G Pictur

### MHF100-W50-3G/MHF100-W75-3G Dimension





MHF100-W50-3G



MHF100-W75-3G

## Part# List

MHF100 - 1 channel RF rotary joint part list								
Part# RF Channel Frquency Connector Type Characteristic Impedance Insertion Loss VSWR VSWR Rip							VSWR Ripple	
MHF100-SMA-30G	1	DC-30GHz	SMA	50Ω	0.45db	≤1.4	≤0.05	
MHF100-N-12G	1	DC-12GHz	N	50Ω	0.3db	≤1.3	≤0.05	
MHF100-W50-3G	1	DC-3GHz	coaxial-cable RG316	50Ω	0.3db	≤1.3	≤0.05	
MHF100-W75-3G	1	DC-3GHz	coaxial-cable RG179	75Ω	0.3db	≤1.3	≤0.05	

	Mechanical data
Parameter	Value
Working Life	50 million revs
Rotating Speed	100RPM
Working Temperature	-30°C~80°C
Operating Humidity	0~85% RH
Contact Material	Gold-Gold
Housing Material	stainless steel
Torque	0.1N.m; +0.03N.m/6 rings
Protection Grade	IP51

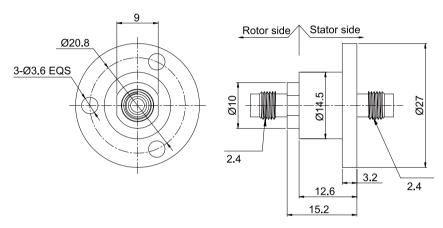
# MHF100-50G Series

# 1 Channel Rf Rotary Joints

MHF100-50G is single channel high frequency rotary joint, which is specifically designed for high-speed serial digital signals or analog signal transmission. It can support maximum transfer rate 50GHz. MHF series can support single channel or high-frequency signal transmission by itself. Also MHF series can be customized to combine high-frequency signal with 24V control signal, communication signal, power supply and fluid media. Please refer to MHF108 series.

### Typical application:

- Military radar antenna、multi shaft 3D simulator
- Antenna rotating platform with radio-frequency signal, support 1080P, 1080I, etc HD-SDI high definition rotary table
- Support 1080P、1080I, etc HD-SDI all-in-one machine (high speed dome)



# Part# Explanation

MHF: High frequency slip ring

MHF: High frequency Slip ring

100: 1 channel high frequency

MSA: Connector Type SMA

### Part# List

MHF100-50G channel RF rotary joint part list							
Part#	Part# RF Channel Frquency Connector Type						
MHF100-SMA-50G	1	50GHz	2.4				

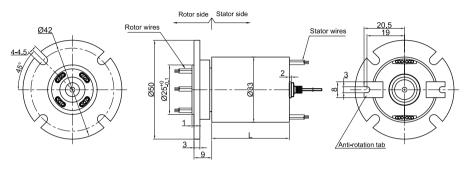
Mechanical Data		(RF Rotary joints) Specifications		
Parameter	Value	Parameter	Value	
Working Life	5 million revs	Frquency	DC-50GHz	
Rotating Speed	60RPM	power	≥20@18GHz	
Working Temperature	-40°C-70°C		DC-18GHz≤1.5	
Operating Humidity	0-95%RH	voltage standing wave ratio	18GHz-26.5GHz≤1.8 26.5GHz-50GHz≤2.6	
Contact Material	Gold-Gold	VSWR Ripple	0.15	
Housing Material	aluminum alloy	Insertion Loss	DC-18GHz≤0.8 18GHz-26.5GHz≤1.2 26.5GHz-50GHz≤2.5	
Torque	0.05Nm	Insertion Loss Ripple	0.15	
Protection Grade	IP60	Minimum isolation	60dB	
surface treatment	Conductive oxidation	Connector Type	2.4	

# MHF107 Series

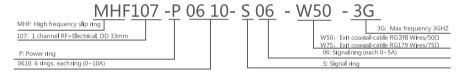
# 1 Channel Rf Rotary Joints+electric Slip Ring

MHF107 is 1 channel RF + electric combining high frequency rotary joint. High frequency + electric slip ring is specifically designed to support high-speed serial digital signals or analog signal transmission. It can support maximum rate 3GHz. This series product can support single channel high frequency transmissions, also high-frequency signal transmission combining with 24V control signal, communication signal, power supply and fluid media. Video signal adopt  $50\Omega$  characteristic impedance. High-frequency signal adopts  $50\Omega$ characteristic impedance RF coaxial connector. (other specified connectors are switchable, also Lead wire size are optional, such as RG178, RG316, RG174, etc.)





# Part# Explanation



### Part# List

MHF107 channel RF rotary joint part list						
Part#	RF Channel	Frquency	10A	Signal 5A	Length (mm)	
MHF107-S06	1	DC-3GHz	0	6	25.4	
MHF107-S12	1	DC-3GHz	0	12	39.2	
MHF107-S18	1	DC-3GHz	0	18	53	
MHF107-S24	1	DC-3GHz	0	24	66.8	

Note: 1) N channels 10A rings parallel can be used as 1 channel N\*10A current. For example: 2 rings 10A parallel could be used as 1 wires 20A 2) circuit number and current strength can be customized, please contact customer service for more details.

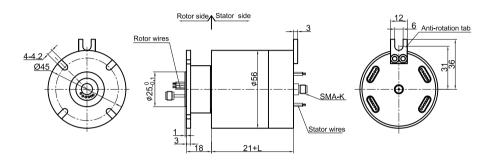
(RF Rotary joints) Specifications			Mechanical Data		
Parameter	Value		Parameter		Value
Frequency	0~30	GHz	Working Life	e	50 million revs
Rated Power	5W		Rotating Sp	eed	100RPM
VSWR	<1.3		Working Ter	mperature	-30°C~80°C
Insertion Loss	0.3dl	0	Operating F	lumidity	0~85% RH
VSWR Ripple	<0.0	5	Contact Ma	terial	Gold-Gold
Insertion Loss Ripple	0.05	db	Housing Material		aluminum alloy
Connector Types	Exit (	coaxial-cable directly	Torque		0.1N.m; +0.03N.m/6 rings
Characteristic Impedance	50Ω	or 75Ω	Protection Grade		IP51
		Electrical Data			
Parameter			Value		
		Power		Signal	
Rated Voltage		0~400VAC/VDC		0~240VAC/VDC	
Insulation Resistance ≥500MΩ/300VDC			≥200MΩ/300VDC		
Lead Wire AWG22#teflon		AWG22#teflon		AWG22#teflon	
Lead Length Standard length 300mr		m(adjustable)			
Insulating Strength 200VAC@50		200VAC@50Hz,60s	VAC@50Hz,60s		
Electrical Noise		<0.01Ω			

# MHF108 Series

# 1 Channel Rf Rotary Joints+electric Slip Ring

MHF108 is 1 channel RF + electric combining high frequency rotary joint. High frequency + electric slip ring is specifically designed to support high-speed serial digital signals or analog signal transmission. It can support maximum rate 30GHz. This series product can support single channel high frequency transmissions, also high-frequency signal transmission combining with 24V control signal, communication signal, power supply and fluid media. Video signal adopt  $50\Omega$  characteristic impedance. High-frequency signal adopts  $50\Omega$ characteristic impedance RF coaxial connector. (other specified connectors are switchable, also Lead wire size are optional, such as RG178, RG316, RG174, etc.)





# Part# Explanation

MHF108 -P 06	10- S 06 - SMA - 30G
MHF: High frequency slip ring  108: 1 channel RF+Electrical, OD 56mm	30G: Max frequency 30GHZ  SMA: SMA connector; W: Exit coaxial-cable
P: Power ring	06: Signal ring (each 0~5A)
0610: 6 rings, each ring (0~10A)	S: Signal ring

### Part# List

		MHF108 channel RF rota	ry joint part list		
Part#	RF Channel	Frquency	10A	Signal 5A	Length (mm)
MHF108-S06	1	DC-30GHz	0	6	38
MHF108-P0610	1	DC-30GHz	6	0	38
MHF108-S12	1	DC-30GHz	0	12	54.8
MHF108-P1210	1	DC-30GHz	12	0	54.8
MHF108-P0610-S06	1	DC-30GHz	6	6	54.8
MHF108-P0410-S08	1	DC-30GHz	2	8	54.8
MHF108-P0210-S10	1	DC-30GHz	2	10	54.8
MHF108-S18	1	DC-30GHz	00	18	71.6
MHF108-P1810	1	DC-30GHz	18	0	71.6
MHF108-P0610-S12	1	DC-30GHz	6	12	71.6
MHF108-P1210-S06	1	DC-30GHz	12	6	71.6
MHF108-P0610-S18	1	DC-30GHz	6	18	88.4
MHF108-P1210-S12	1	DC-30GHz	12	12	88.4
MHF108-P1810-S06	1	DC-30GHz	18	6	88.4
MHF108-S24	1	DC-30GHz	0	24	88.4
MHF108-P2410	1	DC-30GHz	24	0	88.4
MHF108-S30	1	DC-30GHz	0	30	105.2
MHF108-S36	1	DC-30GHz	0	36	125
MHF108-S48(2A)	1	DC-30GHz	0	48	158.6

Note: 1) N channels 10A rings parallel can be used as 1 channel N\*10A current. For example: 2 rings 10A parallel could be used as 1 wires 20A 2) circuit number and current strength can be customized, please contact customer service for more details.

### **Specifications**

	(RF Rotary joints) Specification	ns				
Parameter	Value					
Frequency	0~30GHz					
Rated Power	20W					
VSWR	<1.4					
Insertion Loss	0.45db					
VSWR Ripple	<0.05					
Insertion Loss Ripple	0.05db					
Connector Types	SMA-F					
Characteristic Impedance	50Ω					
	Electrical Data					
Parameter	Value					
	Power Signal					
Rated Voltage	0~440VAC/VDC	0~240VAC/VDC				
Insulation Resistance	≥1000MΩ/500VDC	≥1000MΩ/500VDC				
Lead Wire	AWG16# Teflon	AWG22# Teflon				
Lead Length	standard length 300mm ( adjustable )					
Insulating Strength	500VAC@50Hz , 60s					
Electrical Noise	<0.01Ω					
	Mechanical Data					
Parameter	V	alue				
Working Life	50 million revs					
Rotating Speed	150RPM					
Working Temperature	-30°C~80°C					
Operating Humidity	0~85% RH					
Contact Material	Gold-Gold					
Housing Material	aluminum alloy					
Torque	0.1N.m; +0.03N.m/6 rings					
Protection Grade	IP51					

# Options for custom slip ring

Note: Below special demands can be customized. According, the delivery date will be extended 3 to 15 days; also the cost will be increased 30% to 50%. Most of our basic parts are standard and modular, which can save the cost and lead time.

- ① Cable exit way and cable length can be customized for both rotor and stator.
- ② Because of the structure limitation, length/height/OD can be customized on your request.
- $\ensuremath{\mathfrak{G}}$  Support current or signal up to 200 rings.
- 4 Aviation plug, terminal and heat-shrink tube are optional.
- ⑤ Hybrid slip ring for Yaskawa/Panasonic/Siemens servo control signal, power line and encoder line.
- (§) Support mixed high speed data transmission (including Ethernet, USB, RS232, RS485, Profibus, CanBUS, CANOPEN, DeviceNET, CC-LINK, ProfiNET, EtherCAT, etc.)
- (7) Can combine temperature control signal with thermocouple signal.
- (8) Special environment can be customized, such as quakeproof, high temperature, etc.
- (9) Hybrid Pneumatic/hydraulic and electric slip ring can be mixed.
- $\mathop{\hbox{$1\!\!6$}}\nolimits$  Frequency value and connector type can be customized.
- 11) High-frequency power can be customized.
- (12) Channel number can be customized on your request.
- ③ Maximum current can up to 5000 amperes.
- (14) Military grade.
- (5) Optional for underwater IP65, Ip68.
- (6) Optional for stainless steel housing

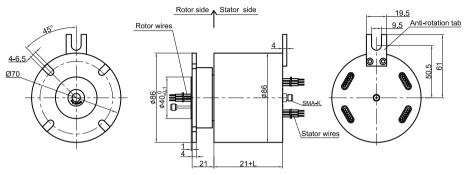
Technical support: technical@moflon.com

# MHF109 Series

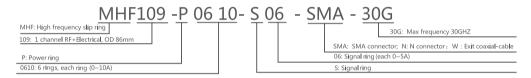
# 1 Channel Rf Rotary Joints+electric Slip Ring

MHF109is 1 channel RF + electric combining high frequency rotary joint. High frequency + electric slip ring is specifically designed to support high-speed serial digital signals or analog signal transmission. It can support maximum rate 30GHz. This series product can support single channel high frequency transmissions, also high-frequency signal transmission combining with 24V control signal, communication signal, power supply and fluid media. Video signal adopt  $50\Omega$  characteristic impedance. High-frequency signal adopts  $50\Omega$ characteristic impedance RF coaxial connector. (other specified connectors are switchable, also Lead wire size are optional, such as RG178、RG316、RG174, etc.)





### Part# Explanation



### Part# List

			MH	HF109 ch	nannel RF	rotary joint part list					
Part#	RF Channel	Frquency	10A	Signal 5A	Length (mm)	Part#	RF Channel	Frquency	10A	Signal 5A	Length (mm)
MHF109-S02	1	DC-30GHz	0	2	31.6	MHF109-P1210-S12	1	DC-30GHz	12	12	106.4
MHF109-P0210	1	DC-30GHz	2	0	31.6	MHF109-P1810-S06	1	DC-30GHz	18	6	106.4
MHF109-S03	1	DC-30GHz	0	3	35	MHF109-P2410	1	DC-30GHz	24	0	106.4
MHF109-P0310	1	DC-30GHz	3	0	35	MHF109-S30	11	DC-30GHz	0	30	126.8
MHF109-S06	1	DC-30GHz	0	6	45.2	MHF109-P0610-S24	11	DC-30GHz	6	24	126.8
MHF109-P0210-S04	11	DC-30GHz	2	4	45.2	MHF109-P1210-S18	11	DC-30GHz	12	18	126.8
MHF109-P0410-S02	11	DC-30GHz	4	2	45.2	MHF109-P1810-S12	11	DC-30GHz	18	12	126.8
MHF109-P0610	11	DC-30GHz	6	0	45.2	MHF109-P2410-S06	11	DC-30GHz	24	6	126.8
MHF109-S12	1	DC-30GHz	0	12	65.6	MHF109-P3010	11	DC-30GHz	30_	0	126.8
MHF109-P0210-S10	1	DC-30GHz	2	10	65.6	MHF109-S36	11	DC-30GHz	0	36	150.2
MHF109-P0310-S09	1	DC-30GHz	3	9	65.6	MHF109-P0610-S30	11	DC-30GHz	-6-	30	150.2
MHF109-P0610-S06	1	DC-30GHz	6	6	65.6	MHF109-P1210-S24	11	DC-30GHz	12	24	150.2
MHF109-P0810-S04	1	DC-30GHz	-8	4	65.6	MHF109-P3610	1	DC-30GHz	36	0	150.2
MHF109-P1010-S02	1	DC-30GHz	10	2	65.6	MHF109-S42	1	DC-30GHz	0	42	170.6
MHF109-P1210	1	DC-30GHz	12	0	65.6	MHF109-P0610-S36	1	DC-30GHz	6	36	170.6
MHF109-S18	1	DC-30GHz	0	18	86	MHF109-P1210-S30	1	DC-30GHz	12	30	170.6
MHF109-P0210-S16	1	DC-30GHz	2	16	86	MHF109-S48	1	DC-30GHz	0	48	193.2
MHF109-P0410-S14	1	DC-30GHz	4	14	86	MHF109-P0610-S42	1	DC-30GHz	6	42	193.2
MHF109-P0610-S12	1	DC-30GHz	6	12	86	MHF109-P0910-S39	1	DC-30GHz	9	39	193.2
MHF109-P0810-S10	1	DC-30GHz	8	10	86	MHF109-P1210-S36	1	DC-30GHz	12	36	193.2
MHF109-P1010-S08	1	DC-30GHz	10	8	86	MHF109-P1810-S30	1	DC-30GHz	18	30	193.2
MHF109-P1210-S06	1	DC-30GHz	12	6	86	MHF109-P2410-S24	1	DC-30GHz	24	24	193.2
MHF109-P1410-S04	1	DC-30GHz	14	4	86	MHF109-S60	1	DC-30GHz	0	60	234
MHF109-P1610-S02	1	DC-30GHz	16	2	86	MHF109-P0610-S54	1	DC-30GHz	6	54	234
MHF109-S24	1	DC-30GHz	0	24	106.4	MHF109-P0910-S51	1	DC-30GHz	9	51	234
MHF109-P0410-S20	1	DC-30GHz	4	20	106.4	MHF109-P1210-S48	1	DC-30GHz	12	48	234
MHF109-P0610-S18	1	DC-30GHz	6	18	106.4	MHF109-S72	1	DC-30GHz	0	72	277.8

MHF109-P0610-S18 1 DC-30GHz 6 18 106.4 MHF109-S72 1 DC-30GHz 0 72 277.8 Note: 1) N channels 10A rings parallel can be used as 1 channel N\*10A current. For example: 2 rings 10A parallel could be used as 1 wires 20A 2) circuit number and current strength can be customized, please contact customer service for more details.

### **Specifications**

	(RF Rotary joints) Specifications					
Parameter	Value					
Frequency	0~30GHz					
VSWR	<1.4					
Insertion Loss	0.45db					
VSWR Ripple	<0.05					
Insertion Loss Ripple	0.05db					
Connector Types	SMA-F					
Characteristic Impedance	50Ω					
, , , , , , , , , , , , , , , , , , ,	Electrical D	ata				
Parameter	Value					
	Power	Signal				
Rated Voltage	0~440VAC/VDC	0~440VAC/VDC				
Insulation Resistance	≥1000MΩ/500VDC	≥1000MΩ/500VDC				
Lead Wire	AWG16# Teflon	AWG22# Teflon				
Lead Length	standard length 300 mm ( adjustable )					
Insulating Strength	500VAC@50Hz , 60s					
Electrical Noise	<0.01Ω					
	Mechanical Data					
Parameter	Val	ue				
Working Life	50 million revs					
Rotating Speed	150RPM					
Working Temperature	-30°C~80°C					
Operating Humidity	0~85% RH					
Contact Material	Gold-Gold					
Housing Material	aluminum alloy					
Torque	0.1N.m; +0.03N.m/6 rings					
Protection Grade	IP51					

# Options for custom slip ring

Note: Below special demands can be customized. According, the delivery date will be extended 3 to 15 days; also the cost will be increased 30% to 50%. Most of our basic parts are standard and modular, which can save the cost and lead time.

- ① Cable exit way and cable length can be customized for both rotor and stator.
- ② Because of the structure limitation, length/height/OD can be customized on your request.
- ③ Support current or signal up to 200 rings.
- 4) Aviation plug, terminal and heat-shrink tube are optional.
- (5) Hybrid slip ring for Yaskawa/Panasonic/Siemens servo control signal, power line and encoder line.
- (§ Support mixed high speed data transmission (including Ethernet, USB, RS232, RS485, Profibus, CanBUS, CANOPEN, DeviceNET, CC-LINK, ProfiNET, EtherCAT, etc.)
- 7 Can combine temperature control signal with thermocouple signal.
- ® Special environment can be customized, such as quakeproof, high temperature, etc.
- (9) Hybrid Pneumatic/hydraulic and electric slip ring can be mixed.
- 10 Frequency value and connector type can be customized.
- 11) High-frequency power can be customized.
- (2) Channel number can be customized on your request.
- (3) Maximum current can up to 5000 amperes.
- (14) Military grade.
- (5) Optional for underwater IP65, Ip68.
- (16) Optional for stainless steel housing

Technical support: technical@moflon.com

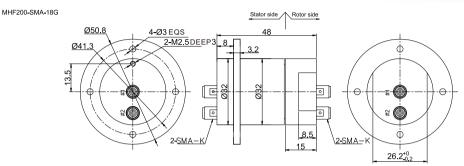
# MHF200 Series

# 2 Channels Rf Rotary Joints

MHF200 is 2 channels high frequency rotary joint; the maximum frequency of every channel is 4.5GHz or 18G. High frequency slip ring is specifically designed to support high-speed serial digital signals or analog signal transmission.

options: it can combine with electric power、24V control signal、communication signal、power supply、media of fluid、water、air、gas etc.





# Part# Explanation

# MHF200- SMA - 4.5G

MHF: High frequency slip ring

4.5G: Max frequency 4.5GHZ

200: 2 channels RF

SMA: SMA connector; N: N connector; W: Exit coaxial-cable

### Part# List

MHF200 - 2 Channels RF Rotary Joint Part List						
Part#	RF Channel	Frquency	Connector type			
MHF200-SMA-4.5G	2	4.5GHz/Channel	SMA-F			

Mec	hanical data	(RF Rotary joints) Specifications			
Parameter	Value	Parameter	Channel 1 value	Channel 2 value	
Working Life	5 million revs	Frquency	DC-4.5GHz	DC-4.5GHz	
Rotating Speed	Max 50RPM	Peak power maximum	1kW	1kW	
Working Temperature	-40°C~70°C	Maximum average power	50W@1GHz	50W@1GHz	
Operating Humidity	0~85% RH	voltage standing wave ratio	1.3	1.6	
Contact Material	Gold-Gold	VSWR Ripple	0.05	0.2	
Housing Material	stainless steel	Insertion Loss	0.3	0.5	
Torque	0.1N.m; +0.03N.m/6 rings	Insertion Loss Ripple	0.05dB	0. 15dB	
Protection Grade	IP51	Minimum isolation	50dB	50dB	
surface treatment	Conductive oxidation	Connector type	SMA	-F	

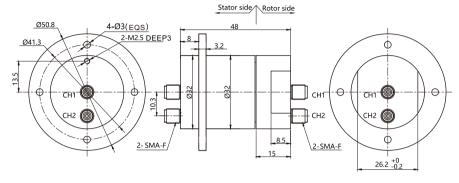
# MHF200 Series

# 2 Channels Rf Rotary Joints

MHF200 is 2 channels high frequency rotary joint; the maximum frequency of every channel is 4.5GHz or 18G. High frequency slip ring is specifically designed to support high-speed serial digital signals or analog signal transmission.

options: it can combine with electric power、24V control signal、communication signal、





# Part# Explanation

# MHF 200-SMA - 18G

MHF: High frequency slip ring

18G:Mmx frequency 18GHz
200: 2 channels RF

SMA: SMA connector; N: N connector; W: Exit coaxial-cable

### Part# List

MHF200 - 2 Channels RF Rotary Joint Part List						
Part# RF Channel Frquency Connector type						
MHF200-SMA-18G	2	18GHz/Channel	SMA-F			

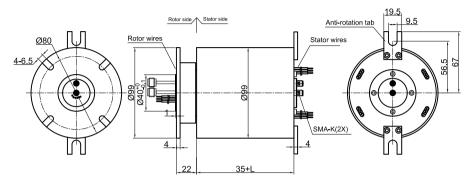
Me	echanical data		(RF Rotary joints) Speci	fications
Parameter	Value	Parameter	Channel 1 value	Channel 2 value
Working Life	5 million revs	Frquency	DC-18GHz	DC-18GHz
Rotating Speed	Max 50RPM	Peak power maximum	1kW	1kW
Working Temperature	-40°C-70°C	Maximum average power	50W@1GHz	50W@1GHz
Operating Humidity	0-95%RH	voltage standing wave ratio	1.35@DC-8GHz 1.75@DC-8GHz	2@DC-4GHz 3@4-8GHz 3.5@8-12GHz 4.5@12-18GHz
Contact Material	Gold-Gold	VSWR Ripple	0.05	0.1@DC-4GHz 0.35@4-8GHz 0.8@8-12GHz 2.0@12-18GHz
Housing Material	stainless steel	Insertion Loss	0.4dB@DC-8GHz 1.0dB@8-18GHz	0.75dB@DC-4GHz 1.5dB@4-8GHz 2.5dB@8-12GHz 3.0dB@12-18GHz
Torque	0.11Nm	Insertion Loss Ripple	0.05dB	1.5dB@12-18GHz
Protection Grade	IP51	Minimum isolation	50dB	0.1dB@DC-4GHz 0.3dB@4-8GHz 0.75dB@8-12GHz 50dB
surface treatment	Conductive oxidation	Conductive oxidation	SMA-F	·

# MHF208 Series

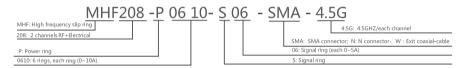
# 2 Channels Rf Rotary Joints+Electric Slip Ring

MHF208 is 2 channels RF + electric combining high frequency rotary joint. High frequency + electric slip ring is specifically designed to support high-speed serial digital signals or analog signal transmission. It can support maximum rate 40GHz. This series product can support 2 channels high frequency transmission, also high-frequency signal transmission combining with 24V control signal, communication signal, power supply and fluid media. High-frequency signal adopts  $50\Omega$  characteristic impedance RF coaxial connector. (other specified connectors are switchable, also Lead wire size are optional, such as RG178, RG316, RG174, etc.)





# Part# Explanation



# Part# List

			MHF2	208 - 2 C	hannels F	RF Rotary Joint Part Li	st				
Part#	RF Channel	Frquency	10A	Signal or 5A	Length (mm)	Part#	RF Channel	Frquency	10A	Signal or 5A	Length (mm)
MHF208-S02	2	4.5GHz/Channel	0	2	31.6	MHF208-P1210-S12	2	4.5GHz/Channel	12	12	106.4
MHF208-P0210	2	4.5GHz/Channel	2	0	31.6	MHF208-P1810-S06	2	4.5GHz/Channel	18	6	106.4
MHF208-S03	2	4.5GHz/Channel	0	3	35	MHF208-P2410	2	4.5GHz/Channel	24	0	106.4
MHF208-P0310	2	4.5GHz/Channel	3	0	35	MHF208-S30	2	4.5GHz/Channel	0	30	126.8
MHF208-S06	2	4.5GHz/Channel	0	6	45.2	MHF208-P0610-S24	2	4.5GHz/Channel	6	24	126.8
MHF208-P0210-S04	2	4.5GHz/Channel	2	4	45.2	MHF208-P1210-S18	2	4.5GHz/Channel	12	18	126.8
MHF208-P0410-S02	2	4.5GHz/Channel	4	2	45.2	MHF208-P1810-S12	2	4.5GHz/Channel	18	12	126.8
MHF208-P0610	2	4.5GHz/Channel	6	0	45.2	MHF208-P2410-S06	2	4.5GHz/Channel	24	6	126.8
MHF208-S12	2	4.5GHz/Channel	0	12	65.6	MHF208-P3010	2	4.5GHz/Channel	30	0	126.8
MHF208-P0210-S10	2	4.5GHz/Channel	2	10	65.6	MHF208-S36	2	4.5GHz/Channel	0	36	150.2
MHF208-P0310-S09	2	4.5GHz/Channel	3	9	65.6	MHF208-P0610-S30	2	4.5GHz/Channel	6	30	150.2
MHF208-P0610-S06	2	4.5GHz/Channel	6	6	65.6	MHF208-P1210-S24	2	4.5GHz/Channel	12	24	150.2
MHF208-P0810-S04	2	4.5GHz/Channel	8	4	65.6	MHF208-P3610	2	4.5GHz/Channel	36	0	150.2
MHF208-P1010-S02	2	4.5GHz/Channel		1	65.6	MHF208-S42		4.5GHz/Channel	0	42	1706
MHF208-P1210		4.5GHz/Channel		2		MHF208-P0610-S36	2	4.5GHz/Channel	_		170.6
MHF208-S18	2	4.5GHz/Channel	12	0	65.6	MHF208-P1210-S30	2	4.5GHz/Channel	6	36	
MHF208-P0210-S16	2	4.5GHz/Channel	0	18	86	MHF208-S48	2	4.5GHz/Channel	12	30	170.6
MHF208-P0410-S14	2	4.5GHz/Channel	2	16	86	MHF208-P0610-S42	2	4.5GHz/Channel	0	48	193.2
MHF208-P0610-S12	2	4.5GHz/Channel	4	14	86	MHF208-P0910-S39	2	4.5GHz/Channel	6	42	193.2
MHF208-P0810-S10	2	4.5GHz/Channel	6	12	86	MHF208-P1210-S36	2	4.5GHz/Channel	9	39	193.2
MHF208-P1010-S08	2	4.5GHz/Channel	8	10	86	MHF208-P1810-S30	2	4.5GHz/Channel	12	36	193.2
MHF208-P1210-S06	2	4.5GHz/Channel	10	8	86	MHF208-P2410-S24	2	4.5GHz/Channel	18	30	193.2
MHF208-P1410-S04	2	4.5GHz/Channel	12	6	86	MHF208-S60	2	4.5GHz/Channel	24	24	193.2
MHF208-P1610-S02	2	4.5GHz/Channel	14	4	86	MHF208-P0610-S54	2	4.5GHz/Channel	0	60	234
MHF208-S24	2	4.5GHz/Channel	16	2	86	MHF208-P0910-S51	2	4.5GHz/Channel	6	54	234
MHF208-P0410-S20	2	4.5GHz/Channel	0	24	106.4	MHF208-P1210-S48	2	4.5GHz/Channel	9	51	234
MHF208-P0610-S18	2	4.5GHz/Channel	4	20	106.4	MHF208-S72	2	4.5GHz/Channel	12	48	234

Note: 1) N channels 10A rings parallel can be used as 1 channel 加利和 current. For example: 2 rings 10A parallel could be used 報知 wire 20A 2) circuit number and current strength can be customized, please contact customer service for more details.

### **Specifications**

	(RF Rotary joints) Specifica	ations			
Parameter	1st Channel	2nd Channel			
Frequency	0~4.5GHz	0~4.5GHz			
VSWR	<1.3	<1.6			
Insertion Loss	0.3db	0.5db			
VSWR Ripple	< 0.05	<0.2			
Insertion Loss Ripple	0.05db	0.15db			
Connector Types	SMA-F	SMA-F			
Characteristic Impedance	50Ω	50Ω			
•	Electrical Data				
Parameter		Value			
	Power	Signal			
Rated Voltage	0~440VAC/VDC	0~240VAC/VDC			
Insulation Resistance	≥1000MΩ/500VDC	≥1000MΩ/500VDC			
Lead Wire	AWG16# Teflon	AWG22# Teflon			
Lead Length	standard length 300mm ( adjustable	e )			
Insulating Strength	500VAC@50Hz , 60s				
Electrical Noise	<0.01Ω				
	Mechanical Data				
Parameter		Value			
Working Life	50 million revs				
Rotating Speed	30RPM				
Working Temperature	-30°C~80°C				
Operating Humidity	0~85% RH				
Contact Material	Gold-Gold				
Housing Material	aluminum alloy				
Torque	0.1N.m; +0.03N.m/6 rings				
Protection Grade	IP51				

# Options for custom slip ring

Note: Below special demands can be customized. According, the delivery date will be extended 3 to 15 days; also the cost will be increased 30% to 50%. Most of our basic parts are standard and modular, which can save the cost and lead time.

- 1 Cable exit way and cable length can be customized for both rotor and stator.
- $\ensuremath{\textcircled{2}}$  Because of the structure limitation, length/height/OD can be customized on your request.
- (3) Support current or signal up to 200 rings.
- 4 Aviation plug, terminal and heat-shrink tube are optional.
- $\textcircled{5} \ \ \textbf{Hybrid slip ring for Yaskawa/Panasonic/Siemens servo control signal, power line and encoder line.}$
- (§) Support mixed high speed data transmission (including Ethernet, USB, RS232, RS485, Profibus, CanBUS, CANOPEN, DeviceNET, CC-LINK, ProfiNET, EtherCAT, etc.)
- $\ensuremath{\bigcirc}$  Can combine temperature control signal with thermocouple signal.
- (8) Special environment can be customized, such as quakeproof, high temperature, etc.
- $\ensuremath{\textcircled{9}}$  Hybrid Pneumatic/hydraulic and electric slip ring can be mixed.
- 1 Frequency value and connector type can be customized.
- 11) High-frequency power can be customized.
- $\ensuremath{\textcircled{\scriptsize{12}}}$  Channel number can be customized on your request.
- $\ensuremath{\mbox{(3)}}$  Maximum current can up to 5000 amperes.
- (14) Military grade.
- ⑤ Optional for underwater IP65, Ip68.
- 16 Optional for stainless steel housing

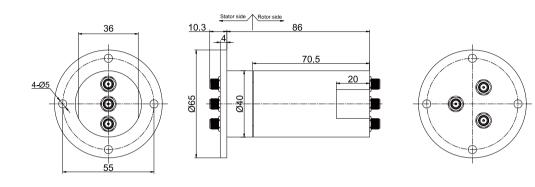
Technical support: technical@moflon.com

# MHF300 Series

# 3 Channels RF Rotary Joints

MHF300 is 3 channels high frequency rotary joint, which is specifically designed for high-speed serial digital signals or analog signal transmission. It can support maximum transfer rate 2.5GHz. MHF series can support single channel or high-frequency signal transmission by itself. Also MHF series can be customized to combine high-frequency signal with 24V control signal, communication signal, power supply and fluid media.





# Part# Explanation

# MHF300- SMA - 2.5G

MHF: High frequency slip ring

300: 3 channels RF

SMA: SMA connector

2.5G: Max frequency 2.5GHZ

### Part# List

MHF300- 3 Channels RF Ratary Joint Part List					
Part#	RF Channel	Frquency	Connector type		
MHF300-SMA-4.5G	3	2.5GHz/Channel	SMA-F		

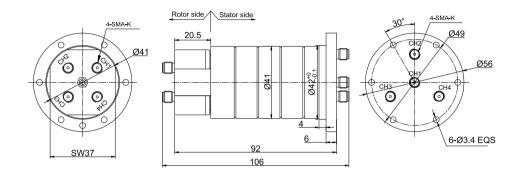
	Mechanical data	(RF	(RF Rotary joints) Specifications			
Parameter	Parameter Value		1st Channel	2nd Channel	3rd Channel	
Working Life	30RPM	Insertion Loss	<1	<1.2	<1.2	
Rotating Speed	-40°C~70°C	Insertion Loss Ripple	<0.3	<0.15	< 0.3	
Working Temperature	0~85% RH	VSWR	<1.5	<1.6	<1.6	
Operating Humidity	Gold-Gold	VSWR Ripple	<0.1	<0.2	<0.2	
Contact Material	stainless steel	Average Power	100W	10W	10W	
Housing Material	0.1N.m; +0.03N.m/6 rings					
Torque	lp40					
Protection Grade						

# MHF400 Series

# 4 Channels RF Rotary Joints

MHF400 is 4 channels high frequency rotary joint, which is specifically designed for high-speed serial digital signals or analog signal transmission. It can support maximum transfer rate 2.5GHz. MHF series can support single channel or high-frequency signal transmission by itself. Also MHF series can be customized to combine high-frequency signal with 24V control signal, communication signal, power supply and fluid media.





# Part# Explanation

# MHF: High frequency slip ring 400: 4 channels RF SMA: SMA connector; 4G: Max frequency 4 GHZ

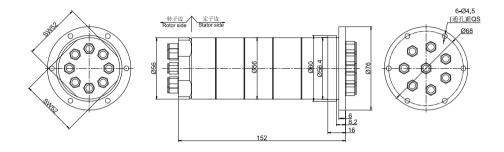
### Part# List

MHF400 - 4 channels RF rotary joint part list					
Part# RF Channel Frquency Connector type					
MHF400-SMA-4G 4 4GHz/Channel SMA-F					

	(RF Ro	otary joints) Specifications		
Parameter	1st Channel	2nd Channel	3rd Channel	4th Channel
Insertion Loss	<1	<0.5	<1	<1
Insertion Loss Ripple	<0.1	<0.15	<0.15	< 0.15
VSWR	<1.3	<1.5	<1.5	<1.5
VSWR Ripple	<0.1	<0.1	<0.1	<0.1
Average Power	50W	10W	10W	10W
		Mechanical Data		
Parameter		Value		
Working Life	50 million revs			
Rotating Speed	30RPM			
Working Temperature	-40°C~70°C			
Operating Humidity	0~85% RH			
Contact Material	Gold-Gold			
Housing Material	stainless steel			
Torque	0.1N.m; +0.03N.m/6 rings			
Protection Grade	IP51			

# MHF800 Series 8 Channels RF Rotary Joints

MHF800 is 8 channels high frequency rotary joint, which is specifically designed for high-speed serial digital signals or analog signal transmission. It can support maximum transfer rate 3GHz. MHF series can support single channel or high-frequency signal transmission by itself. Also MHF series can be customized to combine high-frequency signal with 24V control signal, communication signal, power supply and fluid media.



## Part# Explanation

# MHF800-SMA-3G

MHF:High fequency slip ring

800:8Channelsrf

SMA:SMA connector

3G: Mam frequency 3GHz

## Part# List

MHF800-8channel RF rotary joint part list					
Part#	RF Channel	Frquency	Connector type		
MHF800-SMA-3G	8	3GHz/Channel	SMA-F		

Mechar	nical Data	(RF Rotary joints) Specifications				
Parameter	Value	Parameter	Main circuit 1 value	Side 2, 3, 4, 5, 6 values	Side 7, 8 values	
Working Life	5 million revs	Frquency	DC-3GHz	DC-3GHz	DC-3GHz	
Rotating Speed	30RPM	Maximum average power	10W@1GHz	10W@1GHz	10W@1GHz	
Working Temperature	-40°C-65°C	voltage standing wave ratio	1.3 (rotating and stationary)	1.5 (rotating and stationary)	1.5 (rotating and stationary)	
		VSWR Ripple	0.1 (rotating and stationary)	0.1 (rotating and stationary)	0.1 (rotating and stationary)	
Contact Material	金-金	Insertion Loss	0.8dB	1.1dB	1.2dB	
iviateriai		Insertion Loss Ripple	0.1dB	1.15dB	1.5dB	
Protection	J.D.C.C	Minimum isolation	65dB(rotating and stationary)	65dB(rotating and stationary)	65dB(rotating and stationary)	
Grade	IP66	Connector type	SMA-F	SMA-F	SMA-F	